

SPAIN'S NATIONAL **HEALTH SYSTEM**

KEY DATA FROM

Population



١	I	n	h	ı	ı	b	Ĭ	ta	u	n	t	S	
7	٠	•	٠	٠	•	٠	٠	٠	•	٠	٠	٠	•

48 million

20% of them older than 65

83 years is the life expectancy of someone born now 79 of those years will be lived in good health

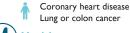


Deaths

433,163

Causes

Cerebrovascular disease Breast or colon cancer



Nearly 8 out of 10 people believe they are in good health

rincipal chronic health problems

25% High cholesterol 21% High blood pressure 19% Mental health 15% Lower back pain 11% Osteoarthritis 9% Diabetes



Public system coverage

Full Portfolio of Services for all people who reside in Spain.

Lifestyles





16% in adults | 16% 👫 | 17%

10% in children and infants 10% 👬 10%




Nutrition

47% eat vegetables 52% 👫 🐧 41%



Physical activity

36% do not do any physical activity 40% A 32%



35% drink weekly 25% 46%



and **2** % **cocaine** 1% 👫 🧥 4%

in the past 12 months

The data collected in this infographic are the most recent available in each of the existing sources of information in the Health Information System, at:

National Health System professionals



Medicine

172,000

professionals in primary healthcare professionals in hospital healthcare 44,000 93,000 4,000 professionals in accident and emergency services (phone nos.112/061) professionals training to be specialists 31.000



Nursing

221,000 42,000

professionals in primary healthcare professionals in primary healthcare professionals in accident and emergency services (phone nos.112/061) professionals training to be specialists 172,000 4,000 3.000



Other professionals

370,000

37,000 other professionals in primary healthcare other professionals in hospital healthcare other professionals in accident and emergency 313,000 18,000 services (phone nos.112/061) other professionals training to be specialists

Healthcare



Primary healthcare centres

3.000 healthcare centres doctor's offices

2,000 outpatient accident and emergency services

257 million medical consultations 156 million nursing consultations 122 million teleconsultations 14 million home visits 33 million emergencies



Accident and emergency (phone nos. 112/061)

3.000 ambulances

9 million healthcare demands

ambulances mobilized for 1,000 healthcare demands



Hospitals

449

115.000 heds 21,000

outpatient hospital places

reference centres, services and units 47

hospitals with an authorized transplant programme

4 million hospital admissions

7.8 days overall average stay

6.7 days average stay in acute-care hospitals € 5,158 average cost of each hospital stay

87 million consultations

101 days average waiting time for first consultation surgical interventions (with or without hospitalization) 3,5 million 128 days average waiting time for non-urgent

interventions transplants

5,863 23 million

Research and innovation

Most renowned institutions in Spain's research structure

Instituto de Salud Carlos III (Carlos III Health Institute)

Intramural centres

Centers of excellence in human health

Centers linked to Carlos III Health Institute

Research institutes and networks

- 35 accredited research institutes
- results-oriented cooperative research networks in health (RICORS)
- network biomedical research centers (CIBER)
- research support platforms

Health expenditure





€ 94.7 billion/year 7.8% GDP

€ 2,001 per inhabitant 7 out of 10 euros dedicated to curative care rehabilitation, and

long-term care € 13,3 billion in prescriptions for medication



3.1% GDP

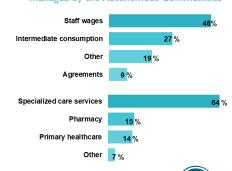
€ 788 9 out of 10 euros

per inhabitant are direct payments by households, mainly for curative care and rehabilitation (including dental care), medication (including co-payment), lenses and hearing aids.



10.9% **GDP** € 2,789 per inhabitant

Distribution of public health expenditure managed by the Autonomous Communities



Citizens' opinion



6 Out of 10 people consider that the health system works well

Fewer than 3 out of 10 believe that it needs changes

More than I out of I0 believe that it should be

6.2

6,0



Accident and emergency care

Specialized care consultations



